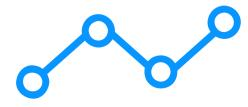

How to follow the results

Start with a Demo account

After you downloaded the Expert Advisors and attached them to MetaTrader, it is time for some tests.

Make sure to do all the testing on Demo accounts so you will not be risking any real capital while practicing.









•	•	•	•	•
•	•	•	•	•
•	•	•	•	•
•	•	•	•	•
•	•	•	•	•

Please enter your username and password User name: Password: Log in Register with FX Blue Live					
Click on a tick to set up your account					
	Account sync We collect your account history for you	Publisher app/EA You publish using an app on your own computer			
MT4	##GISTER	REGISTER			
MT5	REGISTER	REGISTER			
cTrader	REGISTER	REGISTER			
xOpenHub	×	REGISTER			
Vertex FX	×	REGISTER			

Connect the MT account with FX Blue

Go to https://www.fxblue.com and click on FX Blue Live.

Register your account according to the platform you use:.

*Note: We are not connected to this website, you can use any other statistical website for Expert Advisors.




Follow the steps and fill in the information required

Broker Server

Account Number

Read-only password

Register and click on account sync, and click on Save Changes (without changing anything).



Simulate real trading

The best thing to do the test safely is to open a second demo account, which you will consider as a live account.

Now, follow the results of the Expert Advisors on the first Demo account and place on the second Demo account the Top EAs that are most profitable for you.

Here are example rules

- Min 10 trades + 1.2 PF
- Min 2 week + Min 100EUR (trading 0.1 lots)
- Min 5 trades + Min 1 week + Min 50EUR + 1.2 PF

You can create your own rules that fit your trading style.

When you decide which rules you will use, make sure to follow them strictly!